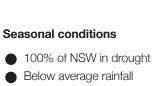
Dairy Farm Monitor Project 2018/19 - New South Wales Overview

- The NSW Dairy Farm Monitor Project surveys farms across the state to provide industry and government with timely, farm level data for targeted strategy and decision making.
- The relevant economic and production benchmarks also enable informed decision making for farm businesses.

DFM Farm Locations and Rainfall 1 July 2018 to 30 June 2019 Coffs Harbou 00 YDNEY Beaa North farms South farms

Rainfall decile ranges

Highest on record Very much above average Above average Average Below average Very much below average Extremely low



Record January temperatures



EBIT (operating

profit) average

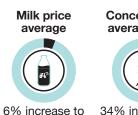
\$84,316

Average earnings

before interest

and tax

2017/18 2018/19 \$53,372



\$31,779

\$7.74/kg MS

2018/19 saw returns lower than the previous

,512

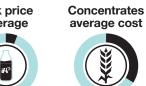
\$⊲,

Average net

farm income

Farm profitability (EBIT) - was influenced by

year, the lowest in 8 years of the project.



4%

Average return

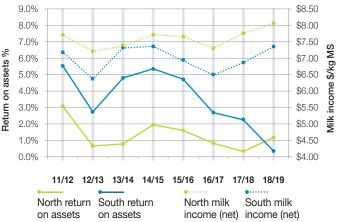
on assets

7%

Ö.

34% increase to \$567/t DM

Eight year trend - shows increase in milk income, downturn in return on assets in the South but an increase in the North.

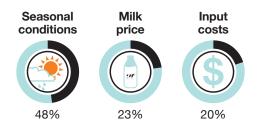


Expectations 2019/20



80% of farmers expect improvement or no change of profits while 20% expect deterioration

Major concerns as reported by farmers



Acknowledgements - Dairy Farm Monitor Project is provided with funding and support from the NSW Government and Dairy Australia. This project is delivered primarily through partnerships between the NSW Department of Primary Industries and Dairy Australia.

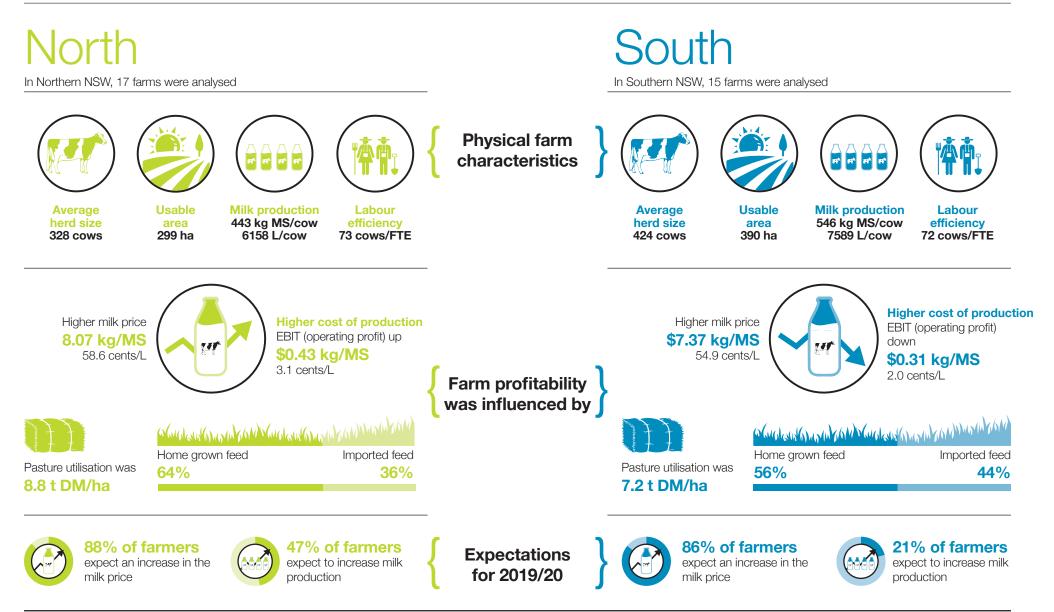
Further information - Refer to the Dairy Farm Monitor Project NSW Annual Report 2018/19 for further information - www.dairyaustralia.com.au/Business-and-financials/Dairy-Farm-Monitor-Project.aspx

© State of New South Wales through the Department of Industry, 2019. You may copy, distribute and otherwise freely deal with this publication for any purpose, provided that you attribute the NSW Department of Primary Industries as the owner.

Disclaimer: The information contained in this publication is based on knowledge and understanding at the time of writing (November 2019). However, because of advances in knowledge, users are reminded of the need to ensure that information upon which they rely is up to date and to check currency of the information with the appropriate officer of the Department of Primary Industries or the user's independent adviser.



Department of **Primary Industries**



© State of New South Wales through the Department of Industry, 2019. You may copy, distribute and otherwise freely deal with this publication for any purpose, provided that you attribute the NSW Department of Primary Industries as the owner. Disclaimer: The information contained in this publication is based on knowledge and understanding at the time of writing (November 2019). However, because of advances in knowledge, users are reminded of the need to ensure that information upon which they rely is up to date and to check currency of the information with the appropriate officer of the Department of Primary Industries or the user's independent adviser.